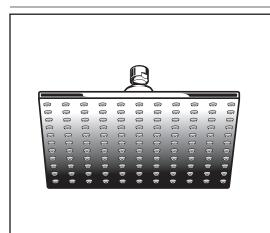
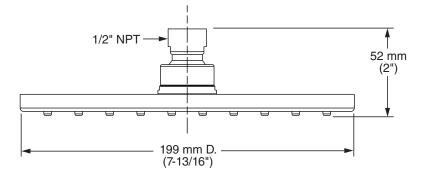


SHOWER SYSTEMS SQUARE RAIN SHOWERHEAD



MODEL NUMBER:

□ 1660.788 8" Square Rain Showerhead Only



GENERAL DESCRIPTION:

8" rain showerhead. Brass construction. Drenching rain spray pattern. Includes pressure compensating flow control device. Brass ball joint. Easy clean spray nozzles. 1/2" NPT connection. 1.8 gpm/9.5 L/min. maximum flow rate.

PRODUCT FEATURES:

Water Saving: WaterSense certified.

Drenching Rain Spray Pattern: Gives the user a drenching shower similar to a rain downpour.

Brass Construction: Durable. Easy to clean. Ideal for prolonged contact with water.

Pressure Compensating Flow Control Device: Provides consistent flow over a wide pressure range.

Easy Clean Spray Nozzles: Easily clean lime and calcium build up. Nozzles will not clog.



WATERSENSE® CERTIFIED

SUGGESTED SPECIFICATION

Showerhead shall have rain spray pattern and brass ball joint. Showerhead shall have a pressure compensating control device. Fitting shall be American Standard Model # 1660.788.____.

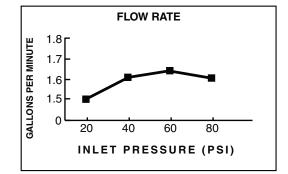
American Standard

SHOWER SYSTEMS SQUARE RAIN SHOWERHEAD

CODES AND STANDARDS

These products meet or exceed the following codes and standards:

ASME A112.18.1 CSA B125.1



				Finish Options	
		Polished Nickel	Legacy Bronze	Polished Chrome	Brushed Nickel
Product Number	Description	013	278	002	295
1660.788	8" Square Rain Showerhead Only				

Showerhead Accessories						
Product Number	Description					
1660.103	3" Ceiling Mount Shower Arm	Ţ				
1660.186	6" Ceiling Mount Shower Arm	Ţ				
1660.190	12" Ceiling Mount Shower Arm	Ĩ				
1660.194	12" Wall Mount Right Angle Shower Arm					
1660.118	18" Wall Mount Right Angle Shower Arm					
1660.191	Square Shower Arm Escutcheon	0				

PART OF LIXIL